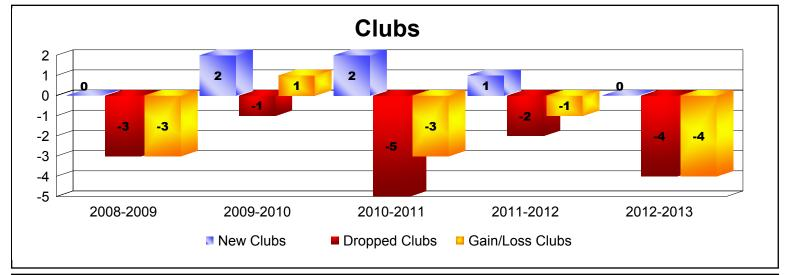
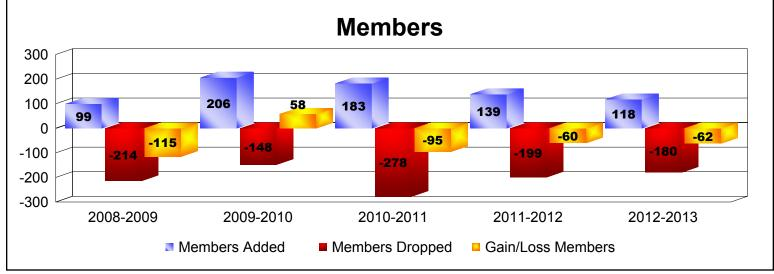
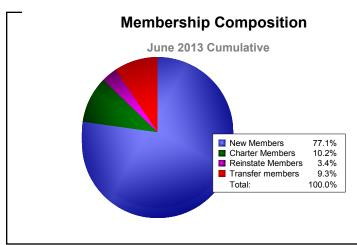
District 31 A

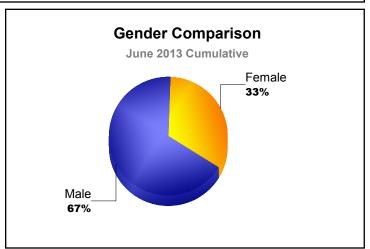
As of June 2013 Cumulative

Year	New Clubs	Dropped Clubs	Gain/ Loss Clubs	New Members	Charter Members	Reinstate Members	Transfer Members	Total Member Added	Total Members Dropped	Gain/ Loss Members
2008-2009	0	-3	-3	84	0	3	12	99	-214	-115
2009-2010	2	-1	1	118	64	6	18	206	-148	58
2010-2011	2	-5	-3	96	48	7	32	183	-278	-95
2011-2012	1	-2	-1	99	29	5	6	139	-199	-60
2012-2013	0	-4	-4	91	12	4	11	118	-180	-62
Average	1	-3	-2	98	31	5	16	149	-204	-55









MBR0065 Page 1 of 1 9/12/2013 11:19:13AM